

TILL CE TROHS

Model	Size	Cut Hole	Power	Lumen
XLL-DL009006	Ø120x10mm	Ø105mm	6W	500Lm
XLL-DL009012	Ø165x10mm	Ø150mm	12W	1000Lm
XLL-DL009018	Ø220x10mm	Ø200mm	18W	1500Lm
XLL-DL009024	Ø300x10mm	Ø280mm	24W	2000Lm


(18W luminious distribution and lux intensity diagrams)


△ Die-casting aluminum housing, excellent cooling and nice design. △ Brand 2835 SMD LED chip 130Lm/W, Ra>80, aluminum PCB. △ External constant current driver, no flickering, PF>0.6, 175-265VAC. △ Reliable quality and stable performance, low heat, low light decay. △ 35,000 hours lifespan, eco-friendly-material, >80% power saving.











Model **Cut Hole** Size Power Lumen XLL-DL010006 120x120x10mm 500Lm 105x105mm 6W XLL-DL010012 160x165x10mm 150x150mm 12W 1000Lm XLL-DL010018 220x220x10mm 200x200mm 1500Lm 18W XLL-DL010024 300x300x10mm 280x280mm 24W 2000Lm

E (+8Whunniprious distribution and lux intensity diagrams) editored distance

△ Die-casting aluminum housing, excellent cooling and nice design. △ Brand 2835 SMD LED chip 130Lm/W, Ra>80, aluminum PCB. △ External constant current driver, no flickering, PF>0.6, 175-265VAC. \triangle Reliable quality and stable performance, low heat, low light decay. △ 35,000 hours lifespan, eco-friendly-material, >80% power saving.









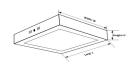


-150			/ \	
	3.281ft 1m	27.79,57.20fo 299.1,615.61x	\rightarrow	5.428ft 165.45cm
-120			/ \	
	6.562ft 2m	6.947,14.30fc 74.78,153.91x	+	10.86ft 330.91cm
-90 0 90			/ \	
	9.843ft 3m	3.088,6.355fc 33.24,68,401x	\leftarrow	16.28ft 496.36cm
250			/	21.7161
** X X / /	13.12ft 4m	1.737,3.575fc 18.70,38.481x		661.82cm
-60 390 60 UNIT:od CO/N07.79.0°			\	
20 C30/210,79.0°	16.4ft 5m	1.112,2.288fo 11.96,24,631x		27.14ft 827.27cm
-30 650 30 C60/240,79.3°			1	
0 — c90/270,79.3°	Reight	Eavy, Enax	Angle:79.20deg	Diameter
AVERAGE (18 W WITH THOUS 2 18 11 In the land	IIIV I	DIAMONT VIOL	t diffe	exent distance
(1011 idilinilous distribution did	IUA I	incombilly u	iugi ui iio)	

Model **Cut Hole** Size Power Lumen XLL-DL011006 6W 500Lm Ø120x40mm XLL-DL011012 1000Lm Ø165x40mm 12W XLL-DL011018 Ø220x40mm 18W 1500Lm XLL-DL011024 Ø300x40mm 2000Lm

△ Die-casting aluminum housing, excellent cooling and nice design. △ Brand 2835 SMD LED chip 130Lm/W, Ra>80, aluminum PCB. △ External constant current driver, no flickering, PF>0.6, 175-265VAC. △ Reliable quality and stable performance, low heat, low light decay. △ 35,000 hours lifespan, eco-friendly-material, >80% power saving.



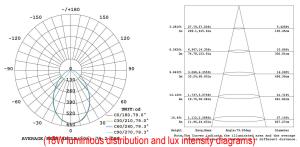








Model	Size	Cut Hole	Power	Lumen	
XLL-DL012006	120x120x40mm	1	6W	500Lm	
XLL-DL012012	160x165x40mm	1	12W	1000Lm	
XLL-DL012018	220x220x40mm	1	18W	1500Lm	
XLL-DL012024	300x300x40mm	1	24W	2000Lm	



 \triangle Die-casting aluminum housing, excellent cooling and nice design. △ Brand 2835 SMD LED chip 130Lm/W, Ra>80, aluminum PCB. △ External constant current driver, no flickering, PF>0.6, 175-265VAC. △ Reliable quality and stable performance, low heat, low light decay. △ 35,000 hours lifespan, eco-friendly-material, >80% power saving.







